Banking & Financial Industry Newsletter Philadelphia Metropolitan Area

Our services include:

- Real estate site selection for financial institutions
- Disposition of vacant branches and under-performing assets
- Sale-leaseback of bank-owned real estate
- Purchase or sale of real estate for family trusts
- Sale of income-producing properties

Visit our website to see a complete list of our properties currently available:

Receive the latest updates from Equity Retail Brokers - Join our mailing list

NNNTrends.com - A Definitive Tool for NNN Trend Analysis

Eager for an update on what your single-tenant triple net real estate investments are worth? Seeking to list your triple net commercial property for sale? NNNTrends saves you time and money by putting these options and more right at your fingertips.

A quick, easy and FREE resource for buyers and sellers of triple net lease properties to:

- See top tenants' customer visitations, comps and other performance metrics in a central dashboard
- Discover NNN commercial real estate investment targets in a wide array of categories and submarkets
- Benefit from expert brokers' on-the-ground perspectives about properties, tenants and regional and submarket competitive dynamics

Featured NNNTrends - Banking Tenants

Click each tenants' logo below to view their metrics:

CHASE 🛟

XCitizens

Debt Credit Ratings

| Long-term Debt Credit Ratings | | | | | |
|-------------------------------|------|---------|--|--|--|
| Bank | S&P | Moody's | | | |
| Bank of America | A- | A2 | | | |
| Truist Bank | A- | Baal | | | |
| BMO Harris Bank | A+ | A1 | | | |
| CapitalOne Bank | BBB+ | Baa1 | | | |
| Citi Bank | BBB+ | A3 | | | |
| Citizens Bank | A- | Baa1 | | | |
| Chase Bank | A+ | Aa3 | | | |
| Fulton Financial | | Baa1 | | | |
| KeyBank | BBB+ | Baa1 | | | |
| M&T Bank | BBB+ | A3 | | | |
| PNC Bank | А | A2 | | | |
| Santander Bank | A+ | A2 | | | |
| TD Bank | AA- | A1 | | | |
| Wells Fargo | A+ | Aa2 | | | |

Bank

Equity Retail Brokers | 531 W. Germantown Pike, Ste 103 | Plymouth Meeting, PA 19462 | T: 610.645.7700 | www.equityretailbrokers.com



Compiled for your information by:

Edward Ginn, 484.417.2201, eginn@equityretailbrokers.com

David Goodman, 484.417.2219, dgoodman@equityretailbrokers.com

David Laiter, 484.482.2550, dlaiter@equityretailbrokers.com

Connect with us:

TRUIST HH





WELLS

FARGO

Banking & Financial Industry Newsletter Philadelphia Metropolitan Area

Featured Bank Dispositions

Equity Retail Brokers represents national banks in the disposition of closed branches and has multiple listings from independent and institutional owners.

For Sale ♀ 528 Station Ave, Haddon Heights, NJ **9** 7 N Kennedy Dr, McAdoo, PA ♀ 701 East Passyunk Ave, Philadelphia, PA **9** 541 Main St, Slatington, PA ♀ 650 US Hwy 9 S, Freehold, NJ **Under Contract Q** 210 W Main St, Lansdale, PA ♀ 1 S Church St, Quarryville, PA 528 Station Ave, Haddon Heights, NJ

For more information about of the above properties or our disposition services, please contact: David Laiter 610.645.7700 x150 dlaiter@equityretailbrokers.com

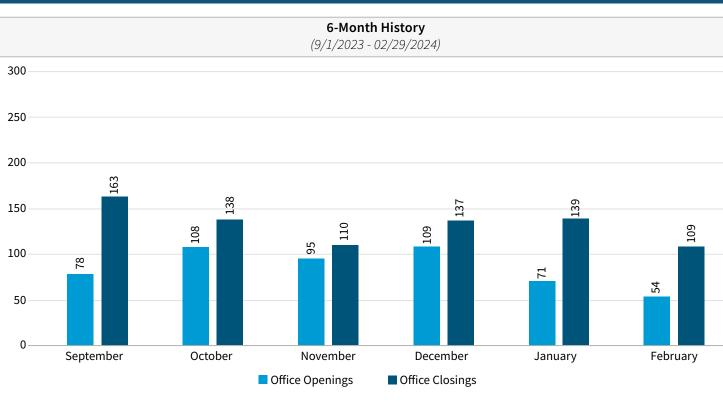
David Goodman 610.645.7700 x119 dgoodman@equityretailbrokers.com EQUITY RETAIL BROKERS

April 2024 | Data Collected March 1-31, 2024

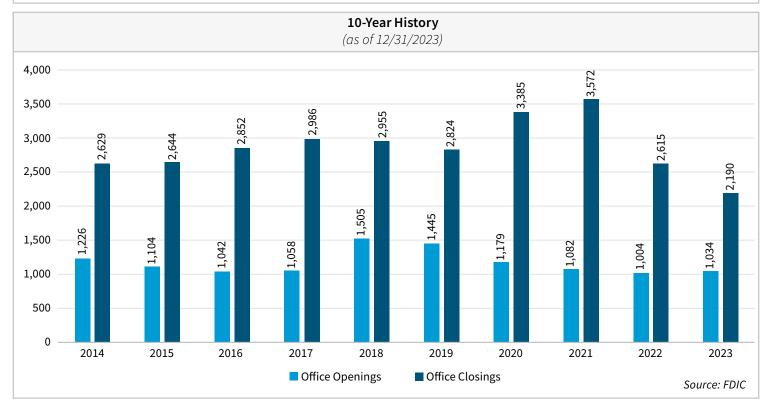
Bank Branches - Effective Openings & Closings

Philadelphia Metropolitan Area

April 2024 | Data Collected March 1-31, 2024



Source: FDIC



3

Philadelphia Metropolitan Area

EQUITY RETAIL BROKERS

April 2024 | Data Collected March 1-31, 2024

| Key Banking Performance and Condition Ratios from BankDeposits.com | | | | | | | |
|--|--|--|--|--|--|--|--|
| New Jersey | | | | | | | |
| Banks headquartered in NJ - Performance Report | Banks with branches in NJ - Performance Report | | | | | | |
| Pennsylvania | | | | | | | |
| Banks headquartered in PA - Performance Report | Banks with branches in PA - Performance Report | | | | | | |
| Delaware | | | | | | | |
| Banks headquartered in DE - Performance Report | Banks with branches in DE - Performance Report | | | | | | |
| New Jersey, Pennsylvania, Delaware | | | | | | | |
| Banks headquartered in NJ, PA, DE - Performance Report | Banks with branches in NJ,PA,DE - Performance Report | | | | | | |
| All Mid-Atlantic | | | | | | | |
| Banks headquartered in Mid-Atlantic - Performance Report | Banks with branches in Mid-Atlantic - Performance Report | | | | | | |
| | | | | | | | |

All labels are sortable. Click [+/-] next to Company for individual call report | Report data source: FDIC Call Reports 03/31/2022

| Key Real Estate Data from BankDeposits.com | |
|---|---|
| New Jersey | |
| Banks headquartered in NJ - Key RE Data | Banks with Branches in NJ - Key RE Data |
| Pennsylvania | |
| Banks headquartered in PA - Key RE Data | Banks with Branches in PA - Key RE Data |
| Delaware | |
| Banks headquartered in DE - Key RE Data | Banks with Branches in DE - Key RE Data |
| New Jersey, Pennsylvania, Delaware | |
| Banks headquartered in NJ, PA, DE - Key RE Data | Banks with branches in NJ, PA, DE -Key RE Data |
| All Mid-Atlantic | |
| Banks HQ in Mid-Atlantic - Key RE Data | Banks with branches in Mid-Atlantic - Key RE Data |

All labels are sortable. Click [+/-] next to Company for individual call report | Report data source: FDIC Call Reports 03/31/2022

April 2024 | Data Collected March 1-31, 2024

| Finan | Financial Articles (By Company) | | | | | | |
|----------------|-------------------------------------|--|-------------------------------|--|--|--|--|
| Date Posted | Reference/Company | Article | Source | | | | |
| 3/29/24 | Citizens Bank | Citizens CEO Bruce Van Saun says bank is playing offense in anticipation of interest rate cuts | Philadelphia Business Journal | | | | |
| 3/28/24 | Citizens Bank | Citizens CEO says bank sees upside of Philadelphia from Phillies ballpark naming rights, 'favorable' economy | Philadelphia Business Journal | | | | |
| 3/12/24 | Citizens Bank | <u>Citizens Bank closes branches in Montgomery and Bucks</u> <u>counties</u> | Philadelphia Business Journal | | | | |
| 3/15/24 | Fulton Bank | Jim Peppelman Hired at Fulton Bank | Philadelphia Business Journal | | | | |
| 3/7/24 | Meridian Bank | <u>Alla Fomytskyi Hired at Meridian Bank</u> | Philadelphia Business Journal | | | | |
| 3/14/24 | Penn Community Bank / Parke Bank | <u>Two Philadelphia-area banks look to rectify poor Community</u> <u>Reinvestment Act exam grades</u> | Philadelphia Business Journal | | | | |
| 3/26/24 | Provident Bank / Lakeland Bank | A New Jersey 'super-community bank' is just one approval away | Yahoo Finance | | | | |
| 3/5/24 | Republic Bank | Republic First must plot next steps after Norcross-Braca group pulls out of \$35M investment | Philadelphia Business Journal | | | | |
| 3/1/24 | Republic Bank | After terminating \$35M planned investment, Norcross-Braca group relaunches lawsuits against Republic First Bancorp | Philadelphia Business Journal | | | | |
| 3/7/24 | Univest Bank | Montgomery County bank looks to grow its commercial and industrial lending | Philadelphia Business Journal | | | | |

Financial Articles (General)

| Date Posted | d Reference/Company Article | | Source |
|----------------|-----------------------------|--|-------------------------------|
| 3/31/24 | General | Small Deposits: Graham Co. names new leadership; TD unveils early pay product | Philadelphia Business Journal |
| 3/19/24 | General | More small businesses turn to big banks for loans. The pandemic and banking crisis aren't solely to blame. | Philadelphia Business Journal |

April 2024 | Data Collected March 1-31, 2024

Stock Summary (Alphabetical)

| Stock Summary - Some Publicly Traded Banks Operating in Philadelphia Metro Market | | | | | | | |
|---|--------|------------------------------------|------------------------------------|---|---|--|--|
| Company | Symbol | Close of Business 12/31/2023 | Close of Business 03/29/2024 | % Change From 12/31/2023 to 03/29/2024 | 52-Wk High -As of Close of Business 03/29/2024 | 52-Wk Low -As of Close of Business 03/29/2024 | Price/Book As of Close of Business 03/29/2024 |
| Dow Jones Industrial Average | ^DJI | 37,689.54 | 39,807.37 | 5.62% | 32,327.20 | 39,889.05 | - |
| S&P 500 | ^GSPC | 4,769.83 | 5,254.35 | 10.16% | 4,048.28 | 5,264.85 | - |
| NASDAQ Composite | ^IXIC | 15,011.35 | 16,379.46 | 9.11% | 11,798.77 | 16,538.86 | - |
| Financial Select Sector SPDR Fund | XLF | 37.60 | 42.12 | 12.02% | 31.26 | 42.22 | 1.24 |
| 1st Colonial Bancorp, Inc. | FCOB | 12.15 | 15.35 | 26.34% | 9.40 | 15.50 | 1.07 |
| Banco Santander, S.A. | SAN | 4.14 | 4.84 | 16.91% | 3.20 | 4.88 | 0.81 |
| Bank of America Corporation | BAC | 33.67 | 37.92 | 12.62% | 24.96 | 38.00 | 1.14 |
| Citigroup Inc. | С | 51.44 | 63.24 | 22.94% | 38.17 | 63.37 | 0.64 |
| Citizens & Northern Corporation | CZNC | 22.43 | 18.78 | -16.27% | 16.71 | 23.50 | 1.09 |
| Citizens Financial Group, Inc. | CFG | 33.14 | 36.29 | 9.51% | 22.77 | 36.35 | 0.76 |
| Customers Bancorp, Inc. | CUBI | 57.62 | 53.06 | -7.91% | 15.80 | 60.09 | 1.11 |
| Embassy Bancorp, Inc. | EMYB | 14.70 | 13.65 | -7.14% | 12.50 | 18.00 | 1.21 |
| First Bank | FRBA | 14.70 | 13.74 | -6.53% | 8.59 | 15.17 | 0.92 |
| Fulton Financial Corporation | FULT | 16.46 | 15.89 | -3.46% | 9.64 | 17.06 | 1.01 |
| Harleysville Financial Corporation | HARL | 22.09 | 21.08 | -4.57% | 19.10 | 25.70 | 0.91 |
| JPMorgan Chase & Co. | JPM | 170.10 | 200.30 | 17.75% | 126.22 | 200.72 | 1.92 |
| KeyCorp | KEY | 14.40 | 15.81 | 9.79% | 8.54 | 15.86 | 1.22 |
| Lakeland Bancorp, Inc. | LBAI | 14.79 | 12.10 | -18.19% | 10.65 | 16.00 | 0.67 |
| M&T Bank Corporation | МТВ | 137.08 | 145.44 | 6.10% | 108.53 | 148.23 | 0.97 |
| Meridian Corporation | MRBK | 13.90 | 9.92 | -28.63% | 7.80 | 14.24 | 0.69 |
| OceanFirst Financial Corp. | OCFC | 17.36 | 16.41 | -5.47% | 12.01 | 19.58 | 0.59 |
| Parke Bancorp, Inc. | PKBK | 20.25 | 17.23 | -14.94% | 14.86 | 20.87 | 0.73 |
| Princeton Bancorp, Inc. | BPRN | 35.90 | 30.78 | -14.26% | 23.49 | 38.19 | 0.81 |
| Provident Financial Services, Inc. | PFS | 18.03 | 14.57 | -19.19% | 13.43 | 19.62 | 0.65 |
| QNB Corp. | QNBC | 25.99 | 24.19 | -6.93% | 21.39 | 27.64 | 0.97 |
| Quaint Oak Bancorp, Inc. | QNTO | 11.50 | 11.10 | -3.48% | 10.60 | 21.65 | 0.54 |
| Republic First Bancorp, Inc. | FRBK | 0.03 | 0.01 | -81.33% | 0.00 | 1.71 | 0.00 |
| S&T Bancorp, Inc. | STBA | 33.42 | 32.08 | -4.01% | 24.51 | 36.28 | 0.96 |
| The Bancorp, Inc. | TBBK | 38.56 | 33.46 | -13.23% | 25.97 | 47.11 | 2.21 |
| The PNC Financial Services Group, Inc. | PNC | 154.85 | 161.60 | 4.36% | 109.40 | 162.24 | 1.43 |
| The Toronto-Dominion Bank | TD | 64.62 | 60.38 | -6.56% | 54.69 | 66.15 | 1.00 |
| Tompkins Financial Corporation | ТМР | 60.23 | 50.29 | -16.50% | 46.31 | 66.31 | 1.08 |
| Truist Financial Corporation | TFC | 36.92 | 38.98 | 5.58% | 25.56 | 39.29 | 0.99 |
| Univest Financial Corporation | UVSP | 22.03 | 20.82 | -5.49% | 16.10 | 24.46 | 0.73 |
| Wells Fargo & Company | WFC | 49.22 | 57.96 | 17.76% | 36.27 | 58.44 | 1.25 |
| WSFS Financial Corporation | WSFS | 45.93 | 45.14 | -1.72% | 29.59 | 47.97 | 1.10 |

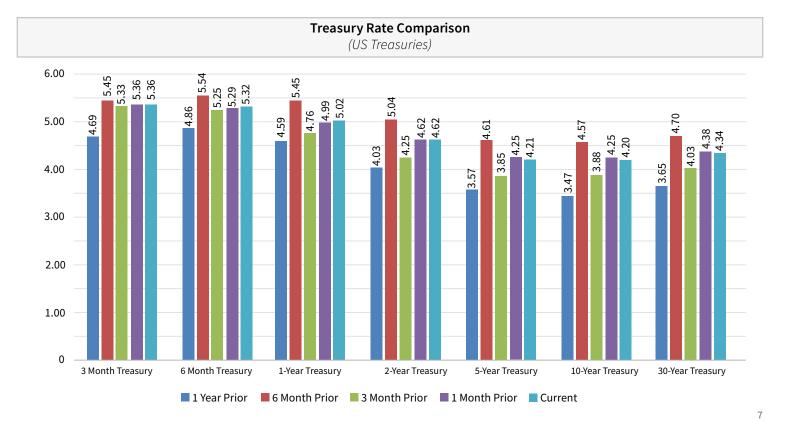
6

Banking & Financial Industry Newsletter Philadelphia Metropolitan Area

April 2024 | Data Collected March 1-31, 2024

Interest Rate Summary

| Equity Retail Brokers - Capital Markets Review - Leading Rates | | | | | | | |
|--|--------------|---------------|---------------|---------------|---------|--|--|
| US Treasuries | 1 Year Prior | 6 Month Prior | 3 Month Prior | 1 Month Prior | Current | | |
| 3 Month Treasury | 4.69 | 5.45 | 5.33 | 5.36 | 5.36 | | |
| 6 Month Treasury | 4.86 | 5.54 | 5.25 | 5.29 | 5.32 | | |
| 1 Year Treasury | 4.59 | 5.45 | 4.76 | 4.99 | 5.02 | | |
| 2-Year Treasury | 4.03 | 5.04 | 4.25 | 4.62 | 4.62 | | |
| 5-Year Treasury | 3.57 | 4.61 | 3.85 | 4.25 | 4.21 | | |
| 10-Year Treasury | 3.47 | 4.57 | 3.88 | 4.25 | 4.20 | | |
| 30-Year Treasury | 3.65 | 4.70 | 4.03 | 4.38 | 4.34 | | |
| Key Rates | 1 Year Prior | 6 Month Prior | 3 Month Prior | 1 Month Prior | Current | | |
| Fed Funds Rate | 4.82 | 5.31 | 5.31 | 5.31 | 5.31 | | |
| Federal Reserve Target | 5.00 | 5.50 | 5.50 | 5.50 | 5.50 | | |
| Prime Rate | 8.00 | 8.50 | 8.50 | 8.50 | 8.50 | | |
| SOFR | 1 Year Prior | 6 Month Prior | 3 Month Prior | 1 Month Prior | Current | | |
| 30-Day Average | 4.63 | 5.31 | 5.34 | 1.38 | 5.32 | | |
| 90-Day Average | 4.51 | 5.26 | 5.36 | 1.31 | 5.35 | | |
| 180-Day-Average | 4.09 | 5.16 | 5.35 | 1.25 | 5.39 | | |
| Muni Bonds - Yields | 1 Year Prior | 6 Month Prior | 3 Month Prior | 1 Month Prior | Current | | |
| | 2.47 | 3.73 | 2.59 | 2.97 | 3.21 | | |
| 2-Year | 2.41 | 3.65 | 2.50 | 2.82 | 2.99 | | |
| 5-Year | 2.23 | 3.38 | 2.22 | 2.47 | 2.52 | | |
| 10-Year | 2.28 | 3.44 | 2.27 | 2.53 | 2.52 | | |
| 30-Year | 3.38 | 4.42 | 3.40 | 3.70 | 3.73 | | |



Equity Retail Brokers | 531 W. Germantown Pike, Ste 103 | Plymouth Meeting, PA 19462 | T: 610.645.7700 | www.equityretailbrokers.com

Banks for Sale

Below is a list of some single tenant net lease bank investment properties that are currently for sale in Pennsylvania, New Jersey, Delaware, Maryland, Virginia, West Virginia, and Washington D.C. <u>This list of available Investment Properties is intended for the use and benefit of</u> <u>Equity Retail Brokers current and prospective commercial real estate investment clients.</u> The list is compiled for our clients to give them an understanding of current pricing of Net Lease bank properties in the region. The information has been gathered from a variety of sources. Some of these properties are listed by Equity Retail Brokers, while others are listed by other brokers or are being directly marketed by the owner. However they are listed, we at Equity Retail Brokers, either as a dual or a buyer's agent, can represent our client's interest in obtaining information and negotiating the purchase of any of the properties.

| Bank | City | State | Asking Price | Cap Rate | Lease (Years Left) | Lease Type | Lease Increases | 2023 Deposits |
|---|---------------------------------|-------|-----------------------------------|----------|-----------------------|------------|--------------------------|---------------|
| Chase Bank | Ambler | PA | \$4,428,571 | 3.50% | 14.9 | Ground | 10% every 5 years | \$17,496,000 |
| Chase Bank | Rockville | MD | \$11,875,000 | 4.00% | 15.0 | Ground | 10% every 5 years | New Branch |
| Chase Bank | Bethel Park | PA | \$2,556,000 | 4.50% | 18.3 | NNN | 10% every 5 years | \$12,253,000 |
| Chase Bank | Manassas | VA | \$4,150,000 | 4.75% | 14.0 | Ground | 10% every 5 years | \$10,623,000 |
| Langley Federal Credit Union | Carrollton | VA | \$1,500,000 | 5.00% | 9.0 | NNN | 10% in options | Undisclosed |
| S&T Bank | Cranberry Twp | PA | \$2,900,000 | 5.00% | 15.0 | NNN | 10% every 5 years | New Branch |
| Citizens Bank | Hillside | NJ | \$2,650,000 | 5.02% | Unknown | Unknown | Unknown | \$88,830,000 |
| Bank of America | Egg Harbor Twp | NJ | \$6,090,909 | 5.50% | 15.0 | Ground | 12.5% every 5 years | New Branch |
| Truist Bank | Virginia Beach | VA | \$2,226,000 | 5.75% | 8.0 | Ground | 10% every 5 years | \$109,270,000 |
| TruMark Financial Credit Union | Philadelphia | PA | \$3,500,000 | 5.79% | Unknown | Unknown | Unknown | Undisclosed |
| Bank of America | Washington | DC | \$4,500,000 | 5.83% | 5.0 | Ground | 3% annually | \$75,666,000 |
| PNC Bank | Bowie | MD | \$4,309,133 | 6.00% | 4.8 | Ground | 15% every 5 years | \$89,641,000 |
| Republic Bank | Cherry Hill | NJ | \$2,567,000 | 6.00% | 13.0 | Ground | 10% every 5 years | \$172,468,000 |
| Wells Fargo & Billboard | Norfolk | VA | \$2,813,633 | 6.00% | 5.0 | Ground | 15% every 5 years | \$108,145,000 |
| Fulton Bank | Pitman | NJ | \$1,067,000 | 6.00% | 6.5 | NNN | 2.5% annually | \$67,195,000 |
| Truist Bank | Roanoke | VA | \$1,405,000 | 6.00% | 5.8 | NNN | 1.50% annually | \$111,156,000 |
| PNC Bank | Virginia Beach | VA | \$1,641,000 | 6.00% | 4.0 | Ground | 2% annually | \$32,125,000 |
| Truist Bank | York | PA | \$480,000 | 6.06% | 1.5 | NNN | CPI annually | \$7,300,000 |
| Bank of America | Fredericksburg | VA | \$5,430,000 | 6.24% | 10.0 | Ground | 10% every 5 years | \$41,718,000 |
| Bank of America | Wayne | PA | \$6,723,568 | 6.25% | 5.9 | NNN | 10% or CPI every 5 years | \$53,297,000 |
| Bank of America | Edgewater | MD | \$3,510,138 | 6.50% | 6.0 | NNN | 12% in options | \$163,766,000 |
| Community Bank | Belle Vernon (Rostraver Twp) | PA | \$1,075,000 | 6.70% | 20.0 | Ground | 2% annually | New Branch |
| Wells Fargo | Reisterstown | MD | \$6,600,000 | 6.91% | Unknown | Ground | 15% every 5 years | \$177,129,000 |
| Northfield Bank | Linden | NJ | \$3,519,000 | 7.00% | 5.0 | NNN | Unknown | \$127,211,000 |
| Atlantic Union Bank | Midlothian | VA | \$2,200,000 | 7.00% | 1.5 | NN | 10% in options | \$102,980,000 |
| Wells Fargo | Whitehall | PA | \$1,785,000 | 7.00% | 4.7 | Ground | N/A | \$216,000,000 |
| Truist Bank | Fort Washington | PA | \$2,175,000 | 7.04% | 5.3 | NNN | 3% annually | \$63,295,000 |
| Fulton Bank/Dance Studio | Philadelphia | PA | \$2,150,000 | 7.10% | 5.0 | NNN | Annual | \$14,470,000 |
| Truist Bank | Nottingham | MD | \$3,200,000 | 7.11% | 3.3 | NNN | 10% in options | \$119,749,000 |
| Virginia National Bank (The Fauquier Bank) | Manassas | VA | \$4,196,841 | 7.25% | 5.0 | Ground | 15% every 5 years | \$38,652,000 |
| Bank of America | Clarksville | MD | \$5,680,000 | 7.50% | 3.0 | NNN | 15% in options | \$219,398,000 |
| S&T Bank | Harrisburg | PA | \$2,107,267 | 7.50% | 5.0 | Ground | 12.5% every 5 years | \$40,662,000 |
| Truist Bank | Manassas | VA | \$6,724,862 | 7.92% | 6.0 | NNN | 10% every 5 years | Closed |
| Middletown Valley Bank | Hagerstown | MD | \$2,412,718 | 8.36% | Unknown | NN | 2% annually | \$312,605,000 |
| Lakeland Bank | West Caldwell | NJ | \$1,600,000 | 8.47% | 5.0 | NNN | 3% annually | Closed |
| Truist Bank | Atco | NJ | Auction - starting \$300,000 | Unknown | 4.5 | NNN | 2% annually | Closed |
| Provident Bank | Bloomfield | NJ | Unpriced | Unpriced | Unknown | NNN | Unknown | \$110,262,000 |
| Wells Fargo | Turnersville | NJ | Auction - starting \$1,400,000 | Unknown | 4.0 | Ground | 13.5% every 5 years | \$162,026,000 |

9

April 2024 | Data Collected March 1-31, 2024

Vacant Banks for Sale

Below is a list of some vacated bank properties that are currently for sale in Pennsylvania, New Jersey, and Delaware. <u>This list of available</u> <u>Properties is intended for the use and benefit of Equity Retail Brokers current and prospective commercial real estate investment clients.</u> The list is compiled for our clients to give them an understanding of current pricing of vacant bank properties in the region. The information has been gathered from a variety of sources. Some of these properties are listed by Equity Retail Brokers, while others are listed by other brokers or are being directly marketed by the owner. However they are listed, we at Equity Retail Brokers, either as a dual or a buyer's agent, can represent our client's interest in obtaining information and negotiating the purchase of any of the properties.

| Address | City | State | Asking Price | Building Size (SF) | Acreage |
|-----------------------------|----------------------|-------|--------------|--------------------|---------|
| 100 E. Main St | Stoystown | PA | \$95,000 | 6,000 | 0.16 |
| 201 E. Erie St | Linesville | PA | \$99,000 | 2,360 | 0.58 |
| 707 Central Ave | Minotola (Buena) | NJ | \$179,900 | 2,300 | 0.69 |
| 7 N. Kennedy Dr | McAdoo | PA | \$199,000 | 3,245 | 0.14 |
| 207 S. Washington St | Eau Claire | PA | \$250,000 | 1,782 | 0.25 |
| 1 S. Center St | Corry | PA | \$275,000 | 9,748 | 0.41 |
| 127 N. Diamond St | Mercer | PA | \$299,000 | 2,960 | 0.31 |
| 314 Sewickley Ave | Herminie | PA | \$349,000 | 7,100 | 0.62 |
| 702 W. Main St | Valley View | PA | \$350,000 | 3,612 | 0.48 |
| 235 N. Enola Rd | Enola | PA | \$355,000 | 4,320 | 0.77 |
| 3rd & Market St | Halifax | PA | \$440,000 | 7,492 | 0.32 |
| 394 W. Berwick St | Easton | PA | \$500,000 | 2,694 | 0.42 |
| 248 Seneca St | Oil City | PA | \$515,000 | 8,000 | 0.48 |
| 176 Lovell Ave | Ebensburg | PA | \$549,900 | 3,417 | 0.73 |
| 190 Stony Battery Rd | Landisville | PA | \$550,000 | 4,619 | 2.10 |
| 85 Washington Ave | Little Ferry | NJ | \$610,000 | 3,409 | 0.35 |
| 3530 Freemansburg Ave | Bethlehem | PA | \$625,000 | 5,832 | 0.32 |
| 470 Rahway Ave | Elizabeth | NJ | \$625,000 | 1,943 | 0.17 |
| 500 Monmouth St | Gloucester City | NJ | \$650,000 | 3,196 | 0.45 |
| 2302 N. Delsea Dr | Vineland | NJ | \$695,000 | 2,400 | 1.40 |
| 528 Station Ave | Haddon Heights | NJ | \$750,000 | 6,320 | 0.80 |
| 527 Ridge Rd | Monmouth Junction | NJ | \$795,000 | 2,000 | 1.90 |
| 350 E. Bellevue Ave | Muhlenberg | PA | \$800,000 | 2,966 | 0.86 |
| 308 Hurffville-Crosskeys Rd | Sewell | NJ | \$825,000 | 3,343 | 0.93 |
| 4157 N. George St | Manchester | PA | \$850,000 | 3,744 | 0.98 |
| 950 N. Pearl St | Bridgeton | NJ | \$900,000 | 2,400 | 0.68 |
| 2265 Hwy 33 | Hamilton Twp | NJ | \$900,000 | 3,000 | 0.92 |
| 212 Front St | Marysville | PA | \$900,000 | 14,500 | 0.45 |
| 540 Old Reading Pike | Stowe | PA | \$1,000,000 | 4,905 | 3.00 |
| 62 Berlin Rd | Stratford | NJ | \$1,000,000 | 1,560 | 1.50 |
| 686 Kinderkamack Rd | River Edge | NJ | \$1,100,000 | 2,457 | 0.44 |
| 701 Arnold Ave | Point Pleasant Beach | NJ | \$1,150,000 | 5,800 | 0.17 |
| 1249 Market St | Lemoyne | PA | \$1,295,000 | 3,600 | 1.72 |
| 1500 Union Ave | Union Beach | NJ | \$1,300,000 | 2,272 | 0.82 |
| 408 Rahway Ave | Woodbridge Twp | NJ | \$1,399,999 | 3,454 | 0.30 |
| 224 S. Main St | Flemington | NJ | \$1,400,000 | 2,302 | 1.40 |
| 4708 Frankford Ave | Philadelphia | PA | \$1,500,000 | 4,200 | 0.20 |
| 89 Main St | Little Falls | NJ | \$1,600,000 | 8,600 | 0.07 |
| 880 Schecter Dr | Wilkes-Barre | PA | \$1,650,000 | 4,000 | 1.70 |

Philadelphia Metropolitan Area

April 2024 | Data Collected March 1-31, 2024

Vacant Banks for Sale

| Address | City | State | Asking Price | Building Size (SF) | Acreage |
|-----------------------------|------------------------|-------|------------------|--------------------|---------|
| 930 Washington St | Cape May | NJ | \$1,699,000 | 1,226 | 0.51 |
| 83 W. Main St | Elverson | PA | \$1,825,000 | 9,669 | 2.10 |
| 570 Pompton Ave | Cedar Grove | NJ | \$1,850,000 | 4,773 | 1.27 |
| 701 E. Passyunk Ave | Philadelphia | PA | \$1,855,000 | 5,042 | 0.07 |
| 1407 Old York Rd | Abington | PA | \$2,000,000 | 6,904 | 2.00 |
| 350 Madison Ave | Cresskill | NJ | \$2,100,000 | 9,500 | 0.62 |
| 1216 Welsh Rd | North Wales | PA | \$2,300,000 | 3,345 | 0.72 |
| 317 Main St | Lakewood | NJ | \$2,500,000 | 5,209 | 0.75 |
| 3441 US Hwy 9 | Freehold | NJ | \$2,850,000 | 6,882 | 2.21 |
| 13-14 River Rd | Fair Lawn | NJ | \$2,900,000 | 4,216 | 0.52 |
| 1852 N. Olden Ave | Ewing | NJ | \$3,995,000 | 4,230 | 1.40 |
| 503 S. Oxford Valley Rd | Fairless Hills | PA | Modified Bidding | 3,016 | 0.80 |
| 259 S. Easton Rd | Glenside | PA | Modified Bidding | 1,867 | 0.29 |
| 423 E. Girard Ave | Philadelphia | PA | Modified Bidding | 2,820 | 0.03 |
| 1 W. Main St | Annville | PA | Undisclosed | 4,607 | 0.63 |
| 171-173 Broadway | Bayonne | NJ | Undisclosed | 5,518 | 0.13 |
| 3301 Easton Ave | Bethlehem | PA | Undisclosed | 3,024 | 1.12 |
| 308 N. Logan Blvd | Burnham | PA | Undisclosed | 2,360 | 0.20 |
| 1006 Kresson Rd | Cherry Hill | NJ | Undisclosed | 3,000 | 0.56 |
| 304 Princeton Hightstown Rd | East Windsor | NJ | Undisclosed | 7,000 | 4.55 |
| 1713 W. Main St | Ephrata | PA | Undisclosed | 2,952 | 0.64 |
| 5600 William Flynn Hwy | Gibsonia | PA | Undisclosed | 3,649 | 6.62 |
| 313 W. Cypress St | Kennett Square | PA | Undisclosed | 2,583 | 1.23 |
| 801 Chestnut St | Kulpmont | PA | Undisclosed | 3,058 | 0.04 |
| 331 W. Main St | Leola | PA | Undisclosed | 2,449 | 0.70 |
| 234 N. Main St | Loganville | PA | Undisclosed | 4,970 | 1.08 |
| 380 S. Lenola Rd | Maple Shade | NJ | Undisclosed | 3,475 | 1.78 |
| 560 Donner Dr | Monessen | PA | Undisclosed | 5,762 | 0.15 |
| 473 Route 79 | Morganville (Marlboro) | NJ | Undisclosed | 3,000 | 1.90 |
| 1251 Centre Tpke | Orwigsburg | PA | Undisclosed | 2,992 | 1.26 |
| 4300 Murray Ave | Pittsburgh | PA | Undisclosed | 1,734 | 0.11 |
| 835 Lawn Ave | Sellersville | PA | Undisclosed | 1,539 | 1.15 |
| 96 S. Main St | Sellersville | PA | Undisclosed | 2,645 | 1.49 |
| 400 Market St | Sunbury | PA | Undisclosed | 20,495 | 0.19 |
| 765 Blue Mountain Dr | Walnutport | PA | Undisclosed | 2,500 | 1.94 |
| 301 W. Lancaster Ave | Wayne | PA | Undisclosed | 5,650 | 0.64 |
| 234 Main St | York | PA | Undisclosed | 3,200 | 1.08 |
| 824 Lansdowne Ave | Drexel Hill | PA | Unpriced | 2,931 | 0.32 |
| 2560 Route 37 | Manchester | NJ | Unpriced | 2,464 | 1.20 |
| 2932 Haddonfield Rd | Pennsauken | NJ | Unpriced | 2,250 | 2.78 |
| 120 S. Centre St | Pottsville | PA | Unpriced | 24,048 | 0.57 |
| 2300 S. Queen St | York | PA | Unpriced | 2,392 | 0.61 |

Philadelphia Metropolitan Area

EQUITY RETAIL BROKERS

April 2024 | Data Collected March 1-31, 2024

Repositioning Vacant Banks



Disclaimer: This data was found through independent research. Equity Retail Brokers was not involved in this transaction.

For more information about this transaction, contact: David Laiter 610.645.7700 x150 dlaiter@equityretailbrokers.com

Equity Retail Brokers Property Listings

Visit our website to see a complete list of our properties currently available:

PROPERTY LISTINGS

For a sample list of NNN bank properties for sale across the U.S., please call or email: Edward Ginn 610.645.7700 x101 eginn@equityretailbrokers.com

If you would like to learn more about the real estate services we provide, please contact:

Edward Ginn | President 610.645.7700 x101 eginn@equityretailbrokers.com

David Goodman | Principal 610.645.7700 x119 dgoodman@equityretailbrokers.com

Member:

